
# SPOTLIGHT

American Income Life & National Income Life . January 2003 . Volume 36 . Number 1



## Focus on Being the Best

FROM THE DESK OF

"Our status as a union company

offers a high level of credibility

to investors."

Roger Smith

President & Chief

Marketing Officer of

American Income Life

The New Year is a time to look at the future with optimism and confidence. Therefore, you can imagine my reaction to a recent stock market analysis issued by Morgan Stanley which urged their clients to "look for the union label... and run the other way or at least toward non-unionized players." Morgan Stanley is a fine company but their analysis about the viability and profitability of union companies is completely off target.

American Income Life is one of the biggest union insurance companies in a largely non-union industry. We see value in our relationship with union families and support, in both word and deed, the goals of the union movement. These values were introduced by our founder Bernard Rapoport and remain the bedrock of our business philosophy.

Today, All has never been more profitable or a better investment. Our status as a union company offers a high level of credibility to investors.

American Income through our holding company, Torchmark, is noted for providing investors with the highest level of information and transparency in business operations. Standard & Poor's recently cited AIL and Torchmark as one of the six best companies in the S&P 500 for financial disclosures in our annual report, the document most investors read. And if those little tidbits don't shout "union — yes," then take a

look at how we closed out 2002 -

with a 33 percent sales growth over the previous year, and 2001 was a record breaking year! Have you still got your running shoes on? Good, because just ask our top Individual Producer, Marlon Underwood, what kind of success he has realized in 2002 (a record breaking \$277,779 in YTD Net ALP), and I guarantee once your chat is finished you will be running toward this company, with no less than bells on! Contrary to Morgan Stanley's assertion, Aff. achieved these incredible results as a 100 percent union company, from our headquarters in Waco, Texas to each and every field office. American Income employees are proud members of Office and Professional Employees (OPEIU) Local 277.

We have also gone the extra step encouraging our employees to buy union products and services where available. The Home Office practices what we preach by purchasing products and services of other union companies when given the choice. In addition, our field force donates tens of thousands of dollars every year to union causes and events. Look for a union picket line or dispute and you are likely to find AIL helping out.

Our Labor Advisory Board, a board which advises the company on union causes to support, and the insurance needs of union families, is unique in American business and has become an institution. The board, chaired by Communications Workers of America President Morton Bahr, is made up of outstanding national and international union leaders, including AFL-CIO President John Sweeney and Secretary-Treasurer Rich Trumka. The board also sponsors the AIL Labor Letter. For 35 years, the Labor Letter has become one of the most widely read publications about the labor movement and issues concerning today's working men and women.

On behalf of the entire AIL family, I want to thank the union

leaders and families who have made our success possible. We know they have a choice among insurance companies, and they have chosen All, because of our shared values. our commitment to provide the best insurance product at the best value and our willingness to stand behind it. We continuously search for ways to insprove how we do business and a hig part of our commitment is dedicated to strengthening our relationships throughout the labor movement. We know when union families prosper, our business and our nation prospers as well.

As we look to the coming year, labor families can count on us to be there in both good and difficult times. Making a difference is what AIL is all about!

For more than 50 years, AIL has lived up to its commitment as a union company. American Income is proof a company can be unionized, make a profit for investors, treat employees well and provide outstanding service to its customers.

So the next time somebody says "run the other way, union companies are a bad investment and can't make money," introduce them to the Marlon Underwoods, Tim Cruises, Rona Spanos, Darrell Doreys, Paul Rumbucs or Eric Gigliones and watch how fast they change directions.

Focus on being the best and you might just find that you get what you need — \$100 million in 2003.

#### **EDITOR'S PAGE**

#### Dates to Remember

Wednesday, Feb. 26, 2003

All business and P.R. credits must be received in Waco to count for February production.

Thursday, March 27, 2003

All business and P.R. credits must be received in Waco to count for March production.

Monday, April 28, 2003

All business and P.R. credits must be received in Waco to count for April production.

Wednesday, May 28, 2003

All business and P.R. credits must be received in Waco to count for May production.

Thursday, June 12 to Sunday, June 15, 2003

American Income Life's annual convention in Orlando, Florida at the Walt Disney® World Swan and Dolphin Hotel

#### Milestones

\$200,000 In Force

The following Agents have \$200,000 of in-force premium;

Marlon Underwood

#### Look For The Asterisk

The asterisks, shown throughout the magazine, indicate that place will be a year-to-date award winner. The Producers, who will be recognized at the 2003 Disney® Awards Presentation, are as follows: the top SGA from each category, the top two PR. Managers and the top three Representatives from each category, the top five MGAs, the top SA, the top five GAs and the top ten Individual Producers. Check your production! If there is an asterisk by your position, you could be on your way to Disney®! The convention will be held June 12-15, 2003.

## Founder's Club Outstanding Producers

Agent	SGA	Times Qualified	Total Net ALP	M/B+	Retention
Jennifer Baron	Tom Williams	1	\$58,888		79.4
Jim Bianchi	Durhon Oldham	3	62,616		88.8
Mark Bleier	Gary Bleier	8	42,167		82.8
Lance Brown	Cohen-Hartman	3	60,456		82.6
Bulbinder Hayer	Rick Altig	2	57,176		81.0
Hal Herman	Durhon Oldham	1	43,229		83.8
Russell Morris	Marc Zipper	1	62,958		79.4
Scott Remmey	Eric Giglione	8	41,163		82.1
Jeffrey Robinson	Scott Smith	1	39,076		76.5
George Sturge	Ramin Kouladii	1	44,485		81.8
Eric Tuftobene	Jatoft-Foti	1	46,439		75.5
Robert Ulreich	Ourhon Oldham	2	42,948		75.0
Al-Karim Walji	Rick Altig	2	52,160		75.5
Matthew Wolfanger	Durhon Oldham	2	55,949		80.0

Percentage of Net to Gross

## Founder's Club Outstanding P.R. Representatives

P.R. Rep	SGA	Times Qualified	Number of Cards/Groups
Kenneth Altizer	Marc Morton	5	51 Groups
Becky Cutter	Bill Jennings	8	45 Groups
Darrell Dorey	Ramin Kouladji	4	59 Groups
Vivian Dwyer	Ali Shahrak	1	39 Groups
Al Wall	Joshua Chalom	5	15,127 Cards

#### Published monthly by American Income Life Insurance Company for the dissemination of information to its Agents, Permission must be obtained prior to reproduction or other use of material herein. MARKETING EDITOR. Boords Frinell ell@torchmarketrp.co GRAPHIC ARTEST Lee Orliffin riffin 6 torchmarkcom.com

Www.niilfe-com

Sportlah

#### Required Retention Rate

Effective Jan. 1, 2003, to be eligible for boruses and featured in Spotlight, top Producers must meet the required Retention rate, or the minimum Net to Gross ratio\*.

Retention: 67 percent Net to Gross: 78 percent

Net or Gens is only used during the Producer's first eight months.

©2003 by American Income Life Instance Company.

#### PROMOTIONS

### 2004 Convention Qualifications

#### Career Agents

- A 50 percent and 52.5 percent Career Agent must write \$78,000 of Net ALP as of Dec. 31, 2003, and a 57.5 percent and 62.5 percent Career Agent must write \$84,000 of Net ALP as of Dec. 31, 2003.
- · For Career Agents contracted less than one year, this amount will be prorated based on number of months contracted after the ninth month. Minimum Net ALP which will be required, regardless of the number of months of service, is \$58,500, if contracted after Feb. 28, 2003. If a Career Agent has been contracted ten months, \$65,000 of Net ALP will be required; 11 months \$71,500 of Net ALP will be required. If you were contracted before Jan. 1, 2003, \$78,000 of Net ALP will be required.
- See Net to Gross and Retention requirements outlined below.

#### Supervising Agents

- A Supervising Agent must write \$78,000 of personal Net ALP as of Dec. 31, 2003.
- See Net to Gross and Retention requirements outlined below.

#### General Agents

- A General Agent can qualify for convention through individual production by writing \$84,000 of personal Net ALP as of Dec.
- Have \$132,000 of First Year Agent Net ALP. General Agents must have at least two active First Year Agents as of Dec. 31, 2003 in order to qualify on First Year Agent production.
- See Net to Gross and Retention requirements putlined below.

#### Master General Agents - Agency Production

- . Have \$264,000 of First Year Agent Net ALP. Master General Agents must have at least four active First Year Agents as of Dec. 31, 2003 in order to qualify on First Year Agent production.
- MGAs cannot qualify for convention on individual production. Master General Agents must qualify on First Year Agent. production requirements.
- See Net to Gross and Relention requirements outlined below.

#### State General Agents

- Must meet minimum qualifications for YTD First Year Agent production by Dec. 31, 2003. SGAs cannot qualify for convention. on individual production.
- See Net to Gross and Retention requirements outlined below.
- Only qualifying State General Agents will be invited to attend the convention.

#### Public Relations Representatives

- Must obtain 16,800 lead cards, or 74 endorsed groups (REWs, NEWs, ORIs IGs, PGs, and TGs). For a group to count toward qualification, the group must have a 50 member minimum and a three percent return with a minimum of 10 cards. All ORIs (group credits - not cards) will count as double credit.
- P.R. Reps can qualify under only one method. For example, P.R. Reps will not receive a double qualification by signing 74. Groups, and acquiring 16,800 lead cards.

#### Public Relations Managers

 P.R. Managers must obtain 50,400 cards and must have at least two active P.R. Reps coded as of Dec. 31, 2003 in order to qualify.

#### Net to Gross and Retention Requirements

- Qualiflers must have 78 percent Net to Gross, or a 67 percent Retention Rate. Net to Gross will only be used through the eighth month. After eight months the 67 percent Retention Rate will be required.
- The Net to Gross and Retention Rates as shown in the qualifier's December 2003 AP&P report will be used to determine their qualification.
- Year-To-Date Award Winners must also have 78 percent Net to Gross, or a 67 percent Retention Rate to receive recognition.

### Promoted To Supervising Agent

Christopher Ausura	Hashim Ayyaril
Eric Giglione	Guy Rouette
New Jersey	Yermont
Jack Collins John Akers	Jason Crain Viad Basev Texts
Jay Flowers Rick Attig Tennessee	Terri Foote Marcellus Adams Utah
Thomas Hanson	John Hard
Marc Zipper	Vic Hancock
Florida	Indiana
Paul Kress	Ann Lindberg
Matt Blumert	Rick Altig
Maryland	Manifobs
Katherys Morseld	Jeffrey Morse
Larry Geneser	Marcelles Adams
Missouri	Utah
Brian Schreiter	Rick Slan
Nicholas Hittowald	Bill Jennings
Louislana	Colorado
Robert Washburn	Alice Wong
Ali Shahrak	Rick Attig
Virginia	British Columbia
	Eric Giglione New Jerney Jack Collins John Akeru Joy Flowers Rick Aitig Tennessee Thoman Hanson Marc Zipper Florida Paul Kress Matt Blumert Maryland Katheryrs Monichl Larry Geneser Missouri Brian Schreiter Nicholas Hittowald Louislans Robert Washburn All Shahrak

Kenton Blandford Ramin Kouladi Newfoundland	Edward Bohatek Rick Manafield Mains	Cal Bogert Larry Genesar
June Duvali	Mervyn Ee	Evan Filipek
Ali Shahrak	Rick Akig	James Surace N
Virginia	British Columbia	Ohio
Alec Friedman Tom Williams Florida	Michael Graham Larry Ganaser Kansas	Chris Gursche Rick Altig British Columbia
Robert Hunt	Joshun Ishle	Todd Johnston
Ramin Kouladji	Rick Alug	Finnin Kouladji
New Brunswick	Tennessee	Nova Sootia
Jered Liske	Randy Mandell	Bareley Moran
Vlad Basov	Bill Jennings	Rick Aitig
Texas	Colorado	Alberta
Chrory Packer	Philip Prata	Alan Riedel
Marcellus Adams	Eric Giglione	David Zophin
Utah	New Jarrany	Connecticut
Suzanne Stenger	Jesus Tyler	John Vukusich
Eric Giglione	Ali Shebrek	Vied Basov
New Jersey	Virginia	Texas
Jeffenon Yupitun Rick Allig Brillish Columbia		

### Promoted To General Agent

Michael Kolasa
Matt Blumert
Maryland
Michael Virgin
Marc Morton
Ohio

Anna Nelson
Robert Patterson
New Mesico
Douglas Zigby
Joshus Chalors
Ontario

Erik Pagtakhan Shannon Richardson Jatoft-Foti Gondear-Bilman Cutifornia Illinois

### Promoted To Master General Agent

Kevin Appasamy	Kouessi Appiah	Paul Beasant
Rick Altig	Rick Altig	Ramin Kouladji
HEMPHAN	THAT CHINESES	Newloundland
Byrots Fletcher	Laurie Gruber	Jim Maratta
Guy Rouelle	Joseph III	Joshua Chalom
Vermont	Wisconsin	Onterio
Rene Sheir	Shamshinder Sidho	Ryan Stengleit
Rick Altig	Rick Altig	Rick Altig
Quebec	British Columbia	Minnesota

Patrick Duray Rick Altiq Minnesote James March **Ward Basery** TIDUM Chris Stephens Jatoft-Foti California

Gregory Engrav Joseph Menons Joshua Robinson General Altman William Taylor Joseph Manons

Erio Neal Toxas. Frank Rosello Vied Banny Texas Jean-Francois Vestna Rick Altio lime bac

Bret Fels

## INDIVIDUAL PRODUCERS



1. Marion Underwood
Woodridge, IL
Record Breakers
Record Ret ALP
MTD Net ALP



Rochester, NY



3. Matthew Wolfanger Rochester, NY



Auckland, NZ



Jacksonville, FL



Burnaby, BC



7. Russell Morris Altamonte Springs, FL



8. Allan Gilbert Woodridge, 1L



9. Timothy Cruise
Woodridge, IL
Recard B183181



10. Kelly McDonald Concord, CA

### INDIVIDUAL PRODUCERS

Time Record to Beat				December Qualifiers		
Marion Underwood	Net ALP \$51,235	Year 2002	Month Dec.	December Qualifiers		
Name	Net ALP	NG*	Rtn	MGA	SGA	
Marlon Underwood     Jim Bianchi     Matthew Wolfanger	\$51,235 25,730 25,048		72.5 90.3 79.9	Marion Underwood Paul Rumbuc Paul Rumbuc	Scott Smith Durhon Oldham Durhon Oldham	
4. Stefan Reynolds 5. James Dattilo	21,720 21,164	99	66,2	Lawrence Hauck James Dattilo	Steve Friedlander Marc Zipper	
6. Bulbinder Hayer 7. Russell Morris	18,673 18,488	03	74.5 88.4	Bulbinder Hayer Brian Waller	Rick Altig Marc Zipper	
8. Allan Gilbert 9. Timothy Cruise 10. Kelly McDonald	16,235 17,258 17,242	83	79.1 72.7	Eric Nichols	Scott Smith Scott Smith Jatofl-Foti	
11. Kobie Samuels 12. Samuel Christmas	17,083 16,565	85 99	1	Steven Jakubczak Chris Hernandez	Scatt Smith Scott Smith	
13. Jennifer Baron 14. Robert Terborg	16,351 16,196		76.9 76.2	William Cook Melinda-Rae Lyse	Tom Williams Rick Altig	
15, Gregory Shaughnessy 16. John Huber 17, Carlos Bastardo	15,481 15,427	95	81.4	Peter Novellino John Huber Marlon Underwood	Rick Altig Eric Giglione Scott Smith	
18. Nanda Duraisami 19. Glen Sylvester	15,356 15,340 15,214	100		Bulbinder Hayer Brenda Carson	Rick Altig Tyrone Conard	
20. Eddie Norman 21. Jose Sanchez	15,132 14,912	00	68.7 79.1	Eddie Norman David Wang	Scott Smith Scott Smith	
22. John DeRosier 23. Hugo Rust	14,850 14,763		65.3 79.9	John DeRosier Steve Foti	Williams-Williams Jatoft-Foti	
24. David Tubbin 25. Leslie Benson	14,685		70.3 77.5 75.0	David Tubbin Wendell Bangs Lee Conti	Rick Altig Rick Altig David Cohen	
26. Mario Trejo 27. Curt Snow 28. Al-Karim Walji	14,103 13,981 13,861	89	75.5	Gloria Sanchez Melinda-Rae Lyse	Jatoft-Foti Rick Altig	
29. Gaurang Pandya 30. Paul Kress	13,453 13,401	78 89		Margaret Harrison Mindy Guisewite	Joshua Chalom Matt Blumert	
31. Catherine Clarke 32. Eunice Wallace	13,388 13,347	90 98		Roger Geering	Steve Friedlander Steve Friedlander	
33. Mary Ann Gaelic 34. Kent Booze 35. Ruben Soberanes	13,282 13,267 13,243	98 83	78.6	Lawrence Hauck Ronald VanWoesik Doreen Ryan-Foti	Steve Friedlander Vlad Basov Jatoft-Foti	
36. Lee Conti 37. Cal Bogert	13,211	87	100,0	Lee Conti Patrick Shehan	David Cohen Larry Geneser	
38. Kim Wilhelm 39. Francisco Perez	13,197 13,142		81.4 69.4	Steven Lee Jeffrey Dinocento	Rick Altig Eric Giglione	
40. David Wang 41. Eric Tuttobene 42. Lester Denley	12,871 12,807 12,619	98	68.2 75.0	David Wang Paul Rumbuc	Scott Smith Durhon Oldham Wittenbach-Ostrovsky	
43. Wai-Ming Wong 44. Alfred O'Connor	12,538	92	69.3	Lee Conti Steven Greer	David Cohen  Durhon Oldham	
45. Eric Topper 46. David Galbreath	12,435 12,209	77 100		Lawrence Hauck	Ali Shahrak Steve Friedlander	
47. Frederick Hadayia 48. Dana Spohn	12,167 12,136	95 91		Steven Greer David Tubbin	Durhon Oldham Rick Altig	
49. Christopher Pappas 50. Kenneth Madden	11,991 11,926	100	70.5	Brian Waller Doreen Ryan-Foti	Scott Smith Jatoft-Foti	

Percentage of Net to Gross

A	Net ALP	Year		YTD Qua	difiere
Marion Underwood	\$277,779	2002		i in Qua	iiiiiGI 9
Name	Net ALP	NG*	Rin	MGA	SGA
1. Marlen Underwood	\$277,779	Marie and	72.5	Marion Underwood	Scott Smith
2. Timothy Cruise	251,897		79.1	Eric Nichols	Scott Smith
3. James Dattilo	184,315		65.2	James Dattilo	Marc Zipper
4. Jim Bianchi	172,596		90.3	Paul Rumbuc	Ourhon Oldham
5, Lance Brown	165,038		86.2		Cohen-Hartman
6. Matthew Wolfanger	161,557		79.9	Paul Rumbuc	Durhon Oldham
7. Ruben Soberanes	157,145		78.6	Doreen Ryan-Foli	Jaiott-Foti
8. Kelly McDonald	154,410		72.7		Jaioft-Foli
9. David Wang	154,286		68.2	David Wang	Scott Smith
10. Al-Karim Walji	147,151		75.5	Melinda-Rae Lyse	Rick Altig
11. Jennifer Baron	146,331		76.9	William Cook	Tom Williams
12. Russell Morris	141,199		88.4		Marc Zipper
3. Joey Kennedy	137,539	0 0	71.3		Rick Altip
14. John Rice	137,222		67.3	Doreen Ryan-Foti	Jatoft-Foti
5. Roland Parker	136,972		72.5		Tom Williams
16. David Tubbin	132,983		70.3	David Tubbin	Rick Altig
17. Mark Bleier	122,825		82.6	2272 742407	Gary Bleier
8. Alex Roland	119,923		75.7	Alex Roland	Chris Lalond
19. Raymond Lau	118,506		79.8	Roger Fung	Rick Altig
20. Camy Smith	118,419		64.1	Israel Pena	Tom Williams
21. Ramin Maghsoud	118,319		88.2	731601 1 0112	Vlad Basov
22. Scott Remmey	116,698	7 /	75.0	Stephen Liberto	Eric Giglione
23. Douglas Bauknecht	115,821		79.7	_ top://air _ top://o	Rick Altig
24. Keith Zabrocki	114,181		76.0	Keith Zabrocki	Marc Morton
25. Anita St. Arnaud	113,945		74.1	Christine Hartman	Cohen-Hartman
26. Julie Wells	110,761		86.3	Nickolay Gusey	Vlad Basov
27. Francisco Perez	110,610		69.4	Jeffrey Dinocento	Eric Giglione
28. Robert Ulreich	108,857		75.4	Roger Johnson	Jatoft-Foti
29. Eric Tuttobene	107,994		75.0	Paul Rumbuc	Durhon Oldham
30. Eric Guinn	107,837		68.9	Derek Hartley	Ali Shahrak
31. David Mah	107,804		64,3	Roger Fung	Rick Altig
2. Scott Kangas	107,478		76.4	Wendell Bangs	Rick Altig
33. Joseph Schofield	108,517		64.2	David Hausman	Eric Giglione
34. James Schneider	105,370		83.5	Michael Knapick	Scott Smith
35. Clay-Nghia Nguyen	104,812		80.0	Ronald VanWoesik	Vlad Basov
6. Douglas Zigby	104,338		85.5	. John Tollffoois	Joshua Chalom
77. Joshua Robinson	104,192		67.2	Joshua Robinson	Geneser-Bitman
88. Samuel Cohen	104,157		72.5	Robert Delesky	Eric Giglione
39. Innocent Okeke	103,867		65.5	Innocent Okeke	Matt Blumert
IO. Rajeev Arora	103,307		90.9	Rajeev Arora	Rick Altig
11. Patrick Parisi	103,075		75.1	Tiapare Milita	Lisa D'Amico
2. Gary Ponting	102,544		85.5	Anthony Zuppe	James Surace
3. Andrew Fike	102,381		81.8	Andrew Fike	Williams-Williams
4. David Jackson	102,084		71.9	AUDION LING	Tom Williams
15. Carl Boldon	101,669	10.7	66.2	Kevin Khadivian	Scott Smith
6. DeMario Cooper	101,654		73.4	DeMario Cooper	Geneser-Bitman
7. Chris Hernandez	101,416	7 - 1-1	77.7	Chris Hernandez	Scott Smith
i8. Benjamin Mancillas	101,410	1	84.0	Danny VanHouten	Joseph Manone
9. Jinzhou Zhao			78.5		The second secon
	101,077			Rob Hay	Rick Altig
O, Allen Green	100,724		75.4		Richard Rutt

#### ▲ Percentage of Net to Gross

## MONETARY DONATIONS

#### American Income Life & National Income Life

- Donated \$1,000 to the Arthritis Foundation for their annual John E. Lawe Labor Leaders' Award Buffet.
- Contributed \$1,000 to the Our Brothers Keeper Foundation, Inc.
- Donated \$5,000 to the Labor Heritage Society's Spirit of Solidarity Monument Campaign (see picture below).
- Gave \$5,000 to the Retail, Wholesale and Department Store Union for the Jewish Labor Committee.
- Contributed \$500 to the Newfoundland & Labrador Association of Public & Private Employees,
- Gave \$1,000 to the Americans for Democratic Action.
- . Donated \$4,000 to the LCLAA.
- Contributed \$1,000 to the Corpus Christi Chapter of LCLAA Paul Montemayor scholarship fund.

#### Jatoft-Foti Agency

- · Gave \$125 to the Building Trades annual holiday party.
- · Contributed \$100 to the Local 1237 Christmas party.
- · Gave \$100 to the Coalition of Organized Labor.
- Donated \$216.49 to the Sacramento Modesto IBT Retiree's party
- · Gave \$100 to the Glaziers Local 767 annual potluck.
- Gave \$240 to the Northern California Carpenters Regional Council.
- Contributed \$15 to the Teamster Retiree Club of Santa Clara County.

#### Tom Williams Agency


 Donated \$500 to the Palm Beach Chaper of the Florida Credit Union League.

## **Total** \$19,896.49

### OTHER DONATIONS

#### American Income Life

- Recently became recognized as a long standing supporter of Project VOTE.
- Participated in the Central Labor Council Distinguished Service Awards Dinner by purchasing an ad in the dinner program.



The picture to the left shows Pater Nielsen, a P.R. Representative in Michigan, presenting a \$5,000 check to Jay Egan, President of the Labor Heritage Society of West Michigan and President of CWA Local 4034, for the Spirit of Solidarity Monument Campaign. This monument is being erected to honor the 1911 Furniture Workers Strike.

QUALIFIE	AGENCY		QUALIFIER	AGENCY		QUALIFIER	AGENCY	
Marion Underwood	Scott Smith	\$8,709.96	Patrick Parisi	Lisa D'Amico	\$1.851.82	Peter Laes	David Cohen	\$1,237.81
Jlm Bianchi	Durhon Cloham	\$5,148.15	John McGrath	Flick Albig	\$1,631,35	Vedran Pipinic	Richard Rutt	\$1,230.17
Matthew Wolfanger	Durhon Oldham	\$5,008.65	Andre Abramovich	Rick Altig	\$1,823.54	Sherry Carvin	Larry Geneser	\$1,229.94
Russell Morris	Marc Zipper	53,697.78	Robert Russo	Plick Altiq	\$1,620.17	Ten Smith	Dumon Oldham	\$1,227.89
Bulbinder Hayer	Rick Allig	\$3,548.00	Male Pruit	Hurst Kapp	\$1,818.01	Dale Cheney	Alto Manyn	\$1,227.53
Timothy Cruise	Scott Smith	\$3,451.71	Gaurang Pandya	Josh Chalom	\$1,814,45	Linda Christensen	Rick Altig	\$1,224 78
James Dattilo	Marc Zipper	\$3,386.32	Paul Kress	Matt Blumert	\$1,608.21	Benjamin Vanfossen	Scott Smith	\$1,222 89
Jennifer Baron	Tom Williams	\$3,108.79	Calhenne Clarke	Stave Friedlander	\$1,606.59	Susanne Munro	Dumon Olgham	\$1,222.14
John Huber	Eric Giglione	\$3.085.46	Eunice Wallace	Steve Friedlander	\$1,601.64	Elizabeth Smith	Geneser-Bilman	\$1,221.39
Robert Terborg	Rick Altig	\$3,077,38	Mary Ann Gaelic	Steve Friedlander	\$1,593.84	Elizabeth Philips	David Cohen	\$1,221.37
Jose Sanchez	Scotl Smilh	\$2,982,58	Kent Booze	Vlad Basov	\$1,592.07	Gregory Krier	Rick Altig	\$1,219.94
Hugo Rust	Jatolt-Foli	\$2,952,60	Alan Buck Luymes	Flick Altia	B1,591.57	Roddy Yamachika	David Cohen	\$1,214.85
Kelly McDonald	Jatoft-Foll	\$2,931.21	Cal Sogeri	Larry Geneser	\$1,584.27	Rebecca Francis	James Surace	\$1,219.59
Lesile Benson	Rick Altig	\$2,758.46	Jinzhou Zhao	Rick Alte	\$1,578.21	Scott Jordan	Wittenbach-Ostrovsky	
Mario Trejo	David Cohen	\$2,679.89	Steven Polederos	David Zophin	\$1,549.73	Joseph Habeeb	Vlad Basov	\$1,200.94
Les Conti	David Cohen	\$2,642.34	David Jennings	Durhon Oldham	\$1,526.50	Todd Johnston		\$1,197.57
Kim Wilhelm	Rick Altig	\$2,639,40	Laster Denley	Wittenbach-Ostrovsky		Larry Lozano	Ramin Koulady Jatolt-Foli	\$1,192,32
Ai-Karim Walji	Rick Altip	52,633.78	Alfred O'Connor	Durhon Oldham			Durhan Oleham	
Stefan Reynolds	Steve Friedlander	\$2,606.43	Arthur Carter	David Cohen	\$1,497.33 \$1,496.68	Scott Georger Keith Zabrocki	Marc Morion	\$1,188.50
Ruben Soberanes	Jatolt-Foti	\$2,516.19	David Galbreath	Steve Friedlander		Elaina Bosco	Tom Williams	
David Tubbin	Flick Altig	\$2,496,47		Durhon Oldham	\$1,465.11	Paramit Sangha		\$1,185,93
Eric Tuttobene	Durhon Oldham	\$2,433.51	Frederick Hadayla Dana Spohn	Rick Attic	\$1,456.38		Rick Airlig	\$1,181,39
	Scott Smith	\$2,421.23	Rigoberto Pedroza			Angle Chung Shane Meacham	Erc Gigliane	\$1,177.89
Eddle Nomen				David Cohen	\$1,456.06		Rick Allig	\$1,172.29
John DeRosler	Williams-Williams	\$2,376.07	Ray Keller	Chris Latend	\$1,396.93	Daman Spicer	Larry Geneses	\$1,169.86
Francisco Perez	Enc Giglione	\$2,234.27	Joey Kannedy	Rick Allig	\$1,396.84	Bartlay Moran	Rick Altig	\$1,167.81
Allan Glibert	Scott Smith	\$2,188.29	James Lawrence	Enc Gigliane	\$1,394.08	Ethnin Flores	David Cohen	\$1,165.86
Wal-Ming Wong	David Cohen	\$2,131,48	Dennis Pochron	James Surace	\$1,388.31	Larry Adebesin	Matt Blumert	\$1,165.50
Harproof Gujral	Rick Altig	\$2,127,10	Joseph Larsen	Altig-Martyn	\$1,383.85	Dougras Zigby	Josh Chalom	\$1,164.72
Craig Nugara	Rick Altig	\$2,095.37	Daniel Muszynski	Mike Jones	\$1,376.51	Robert Dunn	Marc Morton	\$1,159.05
David Wang	Scott Smith	\$2,059,44	Benjamin Mancillas	Joseph Manone	\$1,375.59	Donald Bouchard	Durhon Oldham	\$1,157.78
Kobia Samuela	Scalt Smith	\$2,050,02	Slephen Ross	Rick Altig	\$1,375,55	Robert Harris	Mixe Jones	\$1,157.17
Lance Brown	Cohen-Harlman	\$2,047,71	Marcus Bautiste	Giglione-Brister	\$1,366.41	David Hamilton	Robert Smith	\$1,155.09
Joseph Ricci	Eric Giglione	\$2,000.83	Thomas Tulowlacki	Durhan Oldham	\$1,365.45	Robert Moorhead	Rick Aitig	\$1,154.67
Mark Bleler	Gary Bieler	\$2,026.83	Preef Saligni	Josh Chalom	\$1,362.45	Yvonne Hemandez	David Cohen	\$1,153.80
Rajeev Aroca	Rick Altig	\$1,997.62	London Burnett	James Suraca	\$1,369.36	Maria Esposito	Cohen-Harlman	\$1,152.60
Robert Ulreich	Jajoh-Fob	\$1,993.63	Larry Malitz	David Zophln	\$1,358.80	Elizabeth Mailon	Williams-Williams	\$1,146.01
Samuel Christmas	Scott Smith	\$1,987.89	Christopher Pappes	Scott Smith	\$1,349.01	Tosha McQueary	Geneser-Bitman	\$1,143.42
Scott Remmey	Erla Giglione	\$1,978.98	John Farley	Pick Altig	\$1,340.35	Matt Dworak	John Akets	\$1,142.10
Paul Herdy	Rick Altig	\$1,978.37	Teddence Bailey	Richard Rull	\$1,340.28	Michael Welsh	Ourhon Oldham	\$1,140.18
Arnold iscoviello	Tom Williams	\$1,971.59	Alex Roland	Chris Lafond	\$1,339.18	Tarus Monroe	Larry Geneser	\$1,138.71
Scott Kangas	Rick Altig	\$1,943.39	John Beloun	Rick Altig	\$1,336.25	Richard Spicer	Altig-hilartyn	\$1,138.66
David Thornton	David Cohen	\$1,942.10	Devin Helps	Flick Altig	\$1,334.85	Enc Guinn	Ali Shahrak	\$1,138.55
Kennalh Madden	Jaioh-Foli	\$1,908.23	Lynn Enckson	David Cohen	\$1,325.53	Steven Johnson	Giglione Boster	\$1,131.15
Marie Bellajaro	Rick Altig	\$1,885.53	Rick Chopfulk	Rick Allig	\$1,317.62	Scott Sonnenberg	Larry Geneser	\$1,121.13
Earle Harris	Tom Williams	\$1,879.07	Scott Balinn	Flick Altig	\$1,315.47	Joseph O'Connor	Erici Giglione	\$1,519.55
Gregory Shaughnessy	Pack Albg	\$1,857.75	Nickolay Gesov	Vlad Basov	\$1,006.52	Gary Ponting	James Surace	\$1,112.12
Carlos Bastardo	Scott Smith	\$1,842.75	Barnard Foster	Geneser-Bitmen	\$1,297.68	Clifford Kearbey	Geneser-Bilman	\$1,090.72
Nanda Duralsami	Rick Allig	\$1,840.83	Charles Paclik	Geneser-Bitman	\$1,295.85	William Dauphine	Rick Altig	\$1,083.04
Jahray Robinson	Scott Smith	\$1,828.53	Lisa Donoghue	Steve Friedlander	\$1,295.33	James Parker	Vic Hancock	\$1,081,42
Glen Sylvester	Tyrone Conerd	\$1,825.71	John Hard	Vie Hancock	\$1,288.71	Todd Jardan	Rick Mansfield	\$1,076.36
Brian Moore	Larry Genesar	\$1,800.83	Jim Rica	Larry Geneser	\$1,286.52	Carry Smith	Ton Williams	\$1,057.43
Meneluo Perakis	Scott Smith	\$1,778.57	Tracy Haden	Kevin Pawlowski	\$1,266.86	Kirk Kupsky	Geneser-Bitman	\$1,047.38
Todd Faulkner	All Shahrak	\$1,725.41	Jerenty Edwards	Flick Albg	\$1,284.20	William Foaster	Vlad Basov	\$1,027.95
Ramin Maghsoud	Vlad Basov	\$1,722.79	Andrew Fike	Williams-Williams	\$1,261.31	Randy Mandell	Bill Jennings	\$1,026.06
Roland Parker	Tom Williams	\$1,706.92	Jarred Starman	Geneser-Bitman	\$1,260.00	Rudi Camenzind	David Cohen	\$1,018.99
Gary Selesky	Scott Smith	\$1,703.37	Samuel Cohen	Eric Gigliona	\$1,257,98	Joseph Callahan	Rick Albig	\$1,017.96
Cherie Waipour	Steve Friedlander	\$1,695.04	Chris Georgiadis	Eric Giglione	\$1,257.93	Dino Amato	Eric Giglione	\$1,016.30
Alfred Brenner	Jalon-Foll	\$1,683.73	Roger Hotz	Flick Alling	\$1,249.57	Edwin Jammer	Kevin Pawloeski	\$1,013.97
					THE PARTY OF STREET	dellance Unmander	ACCRECATE ACCRECATION	
Ted Schilling	Bill Jennings	\$1,680.22	Gregory Slard	Durhon Oldham	\$1,245,77	Anthony Hamandoz	Scott Smith	E1 000 50
	Joseph Manone Jatolt-Foli	\$1,679.64 \$1,677.78	Gene Noury Lan Nivens	David Zophin Shashi Parekh	\$1,249.74 \$1,249.74	Christopher Folmer Michael McCracken	Dennis Ishler Altig-Mariyn	\$1,006.50

QUALIFIER	AGENCY		QUALIFIER	AGENCY	
Zulfikar Bhukera	Scott Smith	\$997.16	Rene Sheir	Rick Altig	\$639,57
Jeffrey Moyte	Altig-Martyo	\$991.83	Suzanne Stenger	Enc Giglione	\$638,78
Daryl Williens	Rick Altig	\$989.77	Kerton Blandford	Ramin Koulade	\$635.18
Joshua Goedman	Bal Jennings	\$984.93	Sean Allan	Rick Altig	\$832.84
Bayan Johnson	Geneser-Brtman	\$982 92	Evanne McKenzie	Steve Friedlander	\$631.17
Heather Baus	Rick Alteg	\$972.23	Harold Eason	Scott Smith	\$829.67
Thomas Reddoch	Kevin Pawlowski	\$949.68	Stefanie Sharp	Eric Gigliane	\$629.37
David Tennyson	Scott Smith	\$947.67	Stephen Flecker	Richard Rutt	\$628.53
James Woodnutt	Larry Geneser	\$943.38	Jean Brinkman	Joseph Manone	\$628.20
Water Sanders	Rick Altig	\$928.70	Dan Simperingham	Steve Friedlander	\$623.55
Peter Hamm	Enc Giglione	\$922.13	Victor Outroson	Jaion-Foli	\$621.12
Robert Birigham	Richard Rult	\$892.37	Lona Marioneaux	Nack Nijkowski	\$621.09
Jarrod Taylor	Flick Altig	\$876.54	Bradley Kulak	Durhon Oldham	\$818.65
Ricarde Rodriguez	Scott Smith	\$874.08	John Wallace	Eric Giglione	\$615.84
Michael Pellicciotta	Enc Giglione	\$873.95	Robert MacDonald	Durhon Oldham	5614.79
Susan Bergh	Eric Giglione	\$870.99	Daniel Lamaiche	Rick Altig	8614.40
Steven Kapphahn	Tim Schroeder	\$870.69	David Rice	Dumon Olaham	\$809.54
Carlos Espinel	Marc Zipper	\$867.00	Bhuwan Snwhney	Rick Alliq	\$808.49
Sergey Towmenice	Larry Geneser	\$864.03	Rebecca Crambers	Ali Shahrak	\$608.04
David Thomas	Durhon Okanam	\$857.58	Marisol Peterson	Eric Gigliona	\$807.89
Christopher Ausura	Enc Giglione	\$857,40	Michael Virgin	Marc Morion	5607 08
Mindy Guisewite	Matt Blumen	\$850.83	Maria Abe	James Surace	\$808.27
James Hopkins	Ross Boles	\$846.81	Stephen Saul	Eric Giglione	\$605.67
Jest o Abnum	Enc Cliglione	\$846.45	Thomas McGonigal	Rick Allig	\$601.80
Thomas Morgan	Larry Genesor	\$842.52	Kyle Kozel	Larry Genesar	\$501.56
George Hays	Vic Hancock	\$841.21	Michael McGinnis	Durhon Oldham	\$600.72
Charlene Chapman	Eric Giglione	\$837.63	Dennis Thomas	Eric Giglione	\$598.62
James England	Vic Hancock	\$837.42	Holly Rebsom	Rick Altig	\$599.46
Christopher Alphen	Giglione-Brister	\$831.57	Sydney Nice	Jatoft-Foll	\$597.78
Regina Amold	Attan Jennings	\$830.85	Qouglas Stewart	David Cohen	\$595,47
Levi Troyer	James Surace	\$828.63	Marisol Alaniz	David Cohen	\$595.02
Scott Meligren	Gary Bleier	\$824.52	Philip Prata	Eric Giglione	\$593.13
Jason Mollo	David Zophin	\$824.25	Christina Collina	John Alkara	\$591,60
Julie Wells	Vlad Basov	\$824.15	(Gm Maxey	James Sursce	\$590.97
Albert Dodd	Marc Zipper	\$823.59	Anthony Rhone	Shashi Pareith	\$589,14
Daniel Kine	Enc Giglione	\$822.99	Kelth Comwell	Mark Hancock	\$588,78
Mice Campron	Steve Friedlander	\$822.51	Randy Clem	Geneser-Bitman	\$588.06
Timothy Houser	Durhon Oldham	\$818.61	Thomas Young	Bill Jennings	\$587.97
Loa Kent	Rick Alsig	\$813.66	Limmence Colyer	Ali Shahrak	\$587.91
James Frey	Ali Shahrak	\$811.77	Brandelen Grade	Rick Altig	\$587,01
Cassandra Baryk	Ali Shahrak	\$810.60	Baynish Basseti	Rick Altig	\$586.47
Hashim Ayyard	Guy Rouelie	\$808.38	John Smith	Shushi Parekh	\$585,42
Zenotha Gardner	Geneser-Bitman	\$798.75	Robert Gerboth	Bil Jennings	\$580.95
Benjamin Globs	Geneser-Bitman	\$789.75	Steve Dockler	Rick Ahlg	\$580,14
Brandon (to	David Cohon	\$789.12	Soudebeh Sarkarkosseint	Rick Altig	\$578.82
Marlama Lago	Richard Ruff	\$788.94	Lisa Eaves	Rick Altig	\$567.10
John Baldo	Gig-one-Brister	\$784.83	Kevin Haines	Ramin Kouladji	\$548.64
Rebecca Fischer	David Cohen	\$784.70	Péler Athas	Wittenbach-Ostrovsky	\$481.43
Dane Cay	Ali Shahrak	\$782.88	James Bailey	Geneser-Bitmen	\$467.91
Christine Hujbor	Eric Giglione	\$729.64	Corey Friesen	Flick Altig	\$447.57
Ciffion Spears	Larry Geneser	\$724.52	Frank Lindal	Rick Altig	\$437,88
Cynthia Wilhelmi	Rick Albg	\$716.47	Harold Canter	Rick Altig	\$435.92
Benjamin Glover	Vic Mancock	\$658.65	Paul Vojtek	Altig-Martyri	\$427.22
Shawn McCredie	Enc Giglione	\$657.09	Joseph Zanesio	Eric Giglione	\$386.09
Byron Fletcher	Guy Aoualle	\$652.23	Chris Svarptailis	Kevin Pandowski	\$361.08
Adisan Brown	Durhon Oldham	\$651.90	Ronald Unfried	Vic Hancock	\$358.68
Amarpreet Sarar	Rick Altrg	\$651,42	William Semhart	Peck Altig	\$357.78
Brenden Determann	Vlad Basov	\$648.93	Gregory Wozniak	Gigilone-Brister	\$357,15
Brian Browning	Geneser-Bitman	\$647.79	Rick Slan	Sill Jennings	\$354.81
Jonathan Finkel	David Zophin	\$645.72	Belinda Harris	Scott Smith	5353.43
Craig Smith	Altig-Martyn	\$642.09	Natascia Villson	Wittenbach-Ostrovsky	5351 78

QUALIFIER	AGENCY	
ian McKeen	Altig-Mertyn	\$351.03
Thomas Harrison	Larry Geneser	\$350.01
Theodore Black	Larry Geneser	\$349.98
Cella Questin	Rick Altig	\$348.48
Barday MacDonald	Rick Albg	\$348.21
Travis Vandeberghe	Rick Altig	\$345.68
Brian Moore	Durhon Oldham	\$344.70
Pauline West	Steve Friedlander	5342.81
David Ferraway	Rick Altig	5342 27
John Chambles	Willenbach-Ostrovsky	\$342.00
Ivan Pichugin	Rick Altig	\$341.73
Joseph Armooh	Eric Giglione	\$341.64
Gina Lutkon	Eric Giglione	\$341.49
Tonay Jawatt	Guy Rouelle	\$341.34
Julia Barron	Steve Friedlander	\$341.13
Myra Kirk	Flick Allig	\$340.98
Barry Garallon	Eric Giglione	\$340.65
Dustin Venekamp	Rick Allig	\$339.27
Steven Mineo	Durhon Oldham	\$330.12
Joseph Raab	Eric Giglione	\$338.94
Burnest Benson	Scott Smith	\$338.36
Blane Hickey	Furer-Whitlinghill	\$333.87
Rebecca Park	Steve Friedlander	\$333.60
Edward Colbert	Mike Jones	\$333.60
Kelvin Zelaya	David Cohen	\$333.24
Terrance Hearns	Enc Gigilone	\$331.86
Jesus Tylar	All Shahrak	5331.41
Kenneth Bell	Nick Nickswald	\$328.38
Jeffrey Ahrens	Durhon Oldham	\$327.84
Russel Lowery	Larry Genesar	\$327.21
Barrentha Larson	Maro Zipper	\$326.58
fulle fordachesou	Shashi Parakh	\$326.49
Brandon Niehaus	Larry Geneser	\$326.28
Samuel Wright	Vic Hanoock	\$326.01
Blanca Lebron	Jatoft-Foti	\$323.31
Jetirey Patterson	Ali Shahrali	\$322,62
Kenneth Whetstone	Cohen-Harlman	\$321,42
Cheana Conrad	Hund Kopp	\$321.36
Brodia Kristensen	Rick Allig	\$321.00
Barry Dillah	Eric Gigiliona	\$320.07
Sean Broomell	All Shahrak	\$319.26
Justin Osbarns	Vlad Basov	\$317.18

**Total Bonus Paid Out** \$404,007.49

Craig Smith





2. Richard Spicer

London, ON

I. Dustin Raaum Crystal, MN



3. Tracy McNallan Crystal, MN



All Time Record to Beat Month: \$43,409 1st Yr, Gino Tanzil All Time Record to Beat Month: \$50,606 Net ALP Chad Roehrs

Name	ist Year Agent	Net ALP	NG	Rtn	# 1st Yr Agents	MGA	SGA
1. Dustin Raaum	\$30,668	\$34,456		76.7	6	Wesley Bangs	Rick Altig
2. Richard Spicer	19,443	27,034	89		4	Steven Lee	Altig-Martyn
3. Tracy McNallan	14,987	20,835		76.9	2	Wendell Bangs	Rick Altig
4. Deborah Simpson	13,025	16,371	100		1	Marlon Underwood	Scott Smith
5. Natascia Wilson	12,427	19,128	95		1		Wittenbach-Ostrovsky

## **YTD Production**

All Time Record to Beat YTD: \$142,726 1st Yr. Vladimir Opra All Time Record to Beat YTD: \$237,992 Net ALP Vladimir Opra

	Name	1st Year Agent	Net ALP	NG	Rin	# 1st Yr Agents	MGA	SGA
*1,	Tracy McNallan	\$109,571	\$165,189		76.9	2	Wendell Bangs	Rick Altig
2.	Susan Schweitzer	103,270	183,596		78.1	1	Wendell Bangs	Rick Altig
3.	Dustin Raaum	87,041	136,545		76.7	6	Wesley Bangs	Rick Altig
4.	Eric Topper	72,268	117,756	79		5		Ali Shahrak
5.	Todd Faulkner	68,219	116,149	B1		1		Ali Shahrak

Supervising Agent selection guidelines for recognition in the Spotlight are as follows: Must have one First Year Agent coded and meet all production requirements.



1. Michael Pellicciotta Edison, NJ



2. Francisco Perez Edison, NJ



3. Denise Bateman Burnaby, BC



4. Samuel James Ridgeland, MS



5. Kevin Leonard Woodridge, IL

**December Production** 

All Time Record to Beat

Month: \$102,403 1st Yr. Eric Neal

All Time Record to Beat Month: \$111,262 Net ALP Eric Neal

Name	1st Year Agent	Net ALP	NG	Rtn	# 1st Yr Agents	MGA	SGA
1. Michael Pellicciotta	\$50,770	\$59,555	92		10	Marc Rosen	Eric Gigiione
2. Francisco Perez	50,549	63,692		69.8	11	Jeff Dinocento	Eric Giglione
3. Denise Bateman	43,478	43,478	84		9	Bulbinder Hayer	Rick Altig
4. Samuel James	35,934	36,815		66.4	10		Wittenbach-Ostrovsky
5. Kevin Leonard	31,404	34,242	84		8	Marlon Underwood	Scott Smith
6. Denise Gilbert	27,574	33,487		65.7	4	Brian Waller	Scott Smith
7. Jim Bianchi	26,838	55,319		87.7	4	Paul Rumbuc	Durhon Oldham
8. Maurice Davies	25,007	28,654		72.7	3	Gregory Partee	Steve Friedlander
9. Karen McClenaghan	24,525	24,525	93		6	Volodymyr Derevyanyy	Rick Altig
10. Hal Herman	23,442	24,936		81.5	4	Paul Rumbuo	Durhon Oldham

## **YTD Production**


All Time Record to Beat YTD: \$489,120 1st Yr. Eric Neal All Time Record to Beat

YTD: \$864,620 Net ALP

Name	1st Year Agent	Net ALP	NG	Rin	# 1st Yr Agents	MGA	SGA
* 1. Samuel James	\$318,676	\$397,102		66.4	10		Wittenbach-Ostrovsky
* 2. Jim Bianchi	260,442	428,022		87.7	4	Paul Rumbuc	Durhon Oldham
* 3. Francisco Perez	260,164	370,194		69.8	11	Jeffrey Dinocento	Erlc Giglione
* 4. Denise Gilbert	230,564	275,709		65.7	4	Brian Waller	Scott Smith
* 5. Jeffrey Ravnitzky	190,751	244,075		77.3	3	Israel Pena	Tom Williams
6. Hal Herman	190,061	280,402		81.5	4	Paul Rumbuc	Durhon Oldham
7. Dorian Oldham	176,635	246,334		78.5	3	Paul Rumbuc	Durhon Oldham
8. Carey Thompson	165,509	216,627	89		5	Gregory Partee	Vic Hancock
9. James Boucher	159,009	239,980		75.3	3	William Cook	Tom Williams
10. Gregory Jeffers	156,302	228,048		68.7	3	David Hausman	Eric Giglione

General Agent selection guidelines for recognition in the Spotlight are as follows: Must have two First Year Agents coded and meet all production requirements.

#### MASTER GENERAL AGENTS



1. Paul Rumbuc Rochester, NY Record Research Record Net ALP



2. Steven Greer Rochester, NY



3. Jeffrey Dinocento Edison, N



4. David Hausman Edison, NJ



5. Brian Waller Woodridge, IL



6. Steven Lee London, ON



7. Marc Rosen Edison, NJ



8. Wesley Bangs Crystal, MN



9, Roger Geering Auckland, NZ



10. Lawrence Hauk Auckland, NZ

### MASTER GENERAL AGENTS

## **December Production**

All Time Record to Beat Month: \$190,653 1st Yr. Slav Bitman All Time Record to Beat

Month: \$236,811 Net ALP Ed Orell

Name	1st Yr. Agent	Net ALP	NG	Rtn	#1st Yr. Agents	SGA
1. Paul Rumbuc	\$123,086	\$200,174	1.1	80.9	22	Durhon Oldham
2. Steven Greer	78,829	85,893		81.5	14	Durhon Oldham
3. Jeffrey Dinocento	77,156	96,696	Seath	68.7	23	Eric Giglione
4. David Hausman	76,131	131,364	73.00	68.6	23	Eric Giglione
<ol><li>Brian Waller</li></ol>	75,912	93,197		64.3	6	Scott Smith
6. Steven Lee	71,092	94,064		75.9	15	Rick Altig
7. Marc Rosen	70,965	71,264	DI UNI	71.7	5	Eric Giglione
8. Wesley Bangs	67,742	71,932		70,2	11	Rick Altig
9. Roger Geering	66,810	85,633		69.5	7	Steve Friedlander
10. Lawrence Hauck	66,273	80,040	- 450	69.2	6	Steve Friedlander
11. Gregory Partee	65,792	81,200		70.3	6	VIc Hancock
12. Leslie Taylor	58,612	78,160	1 1	75.2	9	Geneser-Bitman
13. Melanie Cohen	58,544	61,587	100	67.6	17	Giglione-Brister
14. Joshua Robinson	54,710	64,805		65.7	12	Geneser-Bitman
15. Marion Underwood	50,694	101,929		66.4	11	Scott Smith
16. Jason Danielson	50,593	50.847		76.9	8	Rick Altig
17. Patrick Shehan	45,362	50,106	1 100	67.1	8	Larry Geneser
18. Jonathan Saluk	40.804	40,012		79.7	13	Richard Rutt
19. Chris Hernandez	36,651	44,636		74.3	6	Scott Smith
20. Steven Jakubczak	35,792	51,878		74.5	8	Scott Smith

## **YTD Production**

All Time Record to Beat

YTD: \$1,705,178 1st Yr, Slav Bitman

All Time Record to Beat YTD: \$2,127,959 Net ALP Paul Rumbuc

	Name	1st Yr. Ageni	Net ALP	NG	Rtn	fist Yr Agents	SGA
* 1. Paul	Rumbuc	\$1,585,485	\$2,127,959		80.9	22	Durhon Oldham
* 2. Jeffr	ey Dinocento	1,114,472	1,522,546		68.7	23	Eric Giglione
* 3. Davi	d Hausman	980,459	1,307,333		68.6	23	Eric Giglione
* 4. Wen	dell Bangs	699,632	982,121	200.001	74.8	7	Rick Altig
* 5. Davi	d Iriye	687,489	695,458	\$3.00 mg	71.5	15	David Cohen
6. John	McCreary	654,322	661,473		66.4	11	Furer-Whittinghill
7, Willi	am Cook	629,017	714,298	AGE	70.6	11	Tom Williams
8. Stev	en Greer	618,215	649,871	1	81.5	14	Durhon Oldham
9. Lee	Conti	610,449	755,329	200	73.3	12	David Cohen
10. Stev	en Jakubczak	586,347	796,840	1	74.5	8	Scott Smith
11. Greg	ory Partee	569,104	816,456	100	70.3	12	Vic Hancock
12. Stev	en Lee	562,974	737,836		75.9	15	Rick Altig
13 Dore	en Ryan-Foti	551,267	1,083,076		71.6	11	Jatoft-Foti
14. Robe	ert Delesky	541,158	591,301		64.9	10	Eric Giglione
15. Chris	stine Hartman	537,346	1,001,570	14	69.9	7	Cohen-Hartman
16, Vito	Pecoraro	512,315	660,568	VINE	66.2	7	Eric Giglione
17. Thed	dore Pappas	507,529	552,099	ALC: N	76.8	9	Richard Rutt
18. Brias	n Traboulay	503,229	602,294		70.8	7	Rick Altig
	don Geneser	501,144	674,501		66.1	8	Larry Geneser
20. Brian	1 Waller	480,404	531,983	J-600	64.3	6	Scott Smith

Master General Agent selection guidelines for recognition in the Spotlight are as follows. Must have four First Year Agents coded and meet all production requirements.

## **Monthly Management Bonus**

65 Percent and 70 Percent MGA Contracts
57.5 Percent GAs Coded Under MGA

## December Bonus Qualifiers

Paul Rumbuc	Pat Shehan	Ron Howell	Anthony Watthour	Jason Schlomann
\$10,825,55	\$2,952,52	\$1,596.78	\$640.63	\$303.44
Lawrence Hauck	Derek Hartley	James Beck	Tomas Thundiyil	Shannon Richardson
\$8,789.29	\$2,916.66	\$1,571.03	\$621.21	\$294.45
Steven Greer	David Irlye	Roger Fung	Jim Břanchi	Gregory Jeffers
\$7,946.20	\$2,752.49	\$1,401.91	\$580.57	\$290.35
Leslie Taylor	David Hausman	Byron Fletcher	Kevin Leonard	Mark Reddington
\$7,452,32	\$2,666.55	\$1,243.66	\$575.86	\$280.30
Steven Lee	Lee Conti	Denise Bateman	Dorian Oldham	Karlton Roberts
\$6,339.13	\$2,655.60	\$1,147.94	\$569.38	\$279.93
Brian Waller	Vito Pecoraro	Brandon Geneser	Michael Pellicciotta	Eric Tuttobene
\$6,010.49	\$2,583.48	\$1,125.52	\$558.72	\$279.45
Wesley Bangs	Jay Mullins	Sidney Hodgskiss	Bruce Davis	Eric Grier
\$5,971.31	\$2,442.18	\$1,094.22	\$436.54	\$276.32
Jason Danielson	BIII Cook	Francisco Perez	Hal Herman	Launy Lamar
\$5,529.54	\$2,194.41	\$1,080.44	\$433.24	\$267.30
Jeffrey Dinocento	Jonathan Saluk	David Melcher	Denard Cooper	Christine Hartman
\$5,159.81	\$2,053.11	\$1,075.64	\$419.31	\$246.99
Marc Hosen	Chris Hernandez	Dan Phillips	Scott Georger	Danny VanHouten
\$4,462.79	\$1,863.65	\$1,069.06	\$380.06	\$242.75
Sleven Rattiff	Eric Nichols	John McGrath	Gary Selesky	Jeff Churchfield
\$3,791.39	\$1,862.52	\$1,066.34	\$360.20	\$234.30
Gregory Partee	Wendell Bangs	Denise Gilbert	lan Flynn	James Boucher
\$3,681.97	\$1,805.57	\$1,022.29	\$336.34	\$204.39
DeMario Cooper	Theodore Pappas	Margaret Harrison	Kevin Mendizabal	Matthew Wolfanger
\$3,589.32	\$1,787.04	\$1,009.04	\$329.77	\$191.82
Roger Geering	Robert Delesky	Shamshinder Sidhu	Tracey Johnston	Lisa Donoghue
\$3,522.32	\$1,738.36	\$888.32	\$324.05	\$191.25
Steven Jakubczak	Marlon Underwood	Kevin Thornburg	Michael Czopek	
\$3,286.44	\$1,727.60	\$801.93	\$322.17	
Joshua Robinson	Bill Hayer	Carey Thompson	Maurice Davies	
\$3,030.69	\$1,725.79	\$751.65	\$316.35	

Total \$153,849.30

#### Monthly Leadership Bonus

MGAs and the GAs and SAs coded under them are eligible for a monthly Leadership Bonus equal to a percent of the monthly Net ALP on each Agent under them who meets a minimum production requirement and a Net to Gross and/or Retention requirement. The bonus is available on all personal production of Agents, SAs or GAs coded under their hierarchies. There is no maximum number of Agents they can receive a bonus on. Below are the guidelines for eligibility and the bonus percentages to be paid based on the contract date of each eligible agent.

MGA is eligible for 75 percent of the Leadership Bonus for Agents coded under their MGA number.

- The MGA must have a minimum of three "new codes" in a rolling three-month quarter.
- New MGAs (in their first 60 days), can qualify with one "new code" in each of their first two months. Starting with their third month, they are required to have three "new codes" in a rolling three-month period.
- A "new code" for this purpose is an Agent who was originally coded to the MGA (transferred Agents are not considered "new codes") and who have produced a minimum of:
  - → \$6,500 of Net ALP in the first full month and maintained it

#### 0

- ◆ \$8,000 of Net ALP in their first two full months and maintained it
- The MGA must meet the required Net to Gross or Retention requirements.
- The MGA must have a minimum of three acrive producing Agents, SAs, or GAs coded to them to be eligible for the bonus.
- · MGA is eligible for the bonus for personal production of GAs coded under them.
- MGA's personal production is excluded.

GA is eligible for 25 percent of the Leadership Bonus for Agent coded direct to their GA numbers

- The GA's MGA must have qualified for his/her portion of the Leadership Bonus.
- · GA must have the required Net to Gross or Retention requirement.
- · GA is eligible for the bonus on personal production of SAs coded under them.
- Excludes GA's personal production.

SA is eligible for 25 percent of the Leadership Bonus for Agents coded direct to their SA number.

- The SA's MGA must have qualified for his/her portion of the Leadership Bonus.
- SA must have the required net to gross or resention requirement.
- Excludes SA's personal production.

Who counts as a qualifying Agent toward Leadership Bonus?

- The Agent (Producer) must have a minimum of \$7,000 Net ALP for the month in order to count toward the Leadership Bonus.
- The Agent (Producer) must have the required net to gross (from AP&P report) or retention to be eligible. Net to gross only
  will be used through the 8th month. At 9 months, 67% retention will be required.

#### Bonus percentages available based on contract date of Agent (Producer)

0 to 6 months from contract date	15 percent (75 percent MGA/25 percent GA or SA) of Net ALP
<ul> <li>◆ 7-12 months from contract date</li> </ul>	10 percent (75 percent MGA/25 percent GA or SA) of Net ALP
<ul> <li>◆ 13-24 months from contract date</li> </ul>	5 percent (75percent MGA/25 percent GA or SA) of Net ALP
<ul> <li>25th month and thereafter</li> </ul>	3 percent (75 percent MGA/25 percent GA or SA) of Net ALP

Net to Gross/Retention Requirement for all levels

Starting with the ninth month a 67percent Retention rate is required. Net to Gross requirement for all qualifiers through their eighth month is based on their contract date. Below are the rates required.

<ul> <li>First through third months</li> </ul>	86 percent Net to Gross is required
<ul> <li>Fourth through sixth months</li> </ul>	82 percent Net to Gross is required
→ Seventh through eighth months	78 percent Net to Gross is required

## STATE GENERAL AGENTS



Eric Giglione

Category I		DECEM	BER PA	YEAR TO DATE PRODUCTION						
SGA	ts: Yr Agent	Standard	% Of Stdrd	Not ALP	NG	Atn	1st Yr Agent	Standard	% Of Stdrd	Net ALP
Eric Giglione	\$329,905	\$168,000	196	\$478,748		67.9	\$5,032,882	\$2,016,000	250	\$6,493,763
Larry Geneser	183,108	108,000	151	222,179		64.0	2,831,988	1,308,000	217	3,597,482
Rick Altig	669,187	468,000	141	1,171,745		69.5	9,248,802	5,544,000	167	14,601,881
Scott Smith	273,209	240,000	114	565,783		88.6	3,493,635	2,724,000	128	6,436,009
David Cohen						72.9	2.043.507	1,800,000	114	3,355,051



Hurian Oldhan

Category II		DECEM	BER PR	ODUCTIO		YEAR TO DATE PRODUCTION					
SGA	1st Yr Airent	Standard	% Of Stord	Net ALP	NG	Rin	ist Yr Agent	Standard	% Of Stard	Net ALP	
Durhon Oldham	\$201,915	\$72,000	280	\$286,068		80.9	\$2,040,428	\$864,000	238	\$2,568,208	
Giglione-Brister	105,418	84,000	125	125,323		70.1	917,832	660,000	139	1,115,506	
Vlad Basov	95,874	84,000	114	152,490		74.9	827,443	828,000	100	1,447,946	



Vic Hancoc

Category III		DECEM	BER PA	YEAR TO DATE PRODUCTION						
SGA	1st Yr Agent	Standard	% Of Stdrd	Net ALP	NG	Rtn	1st Yr Agent	Standard	% Of Stdrd	Net ALP
Vic Hancock*	\$92,647	\$60,000	154	\$120,136	85		\$494,443	\$300,000	165	\$633,855
Marc Morton	66,457	60,000	111	87,638		71.6	1,135,071	720,000	158	1,487,875
Shashi Parekh*	60,673	80,000	101	72,898	86					
Tom Williams						70.1	1,615,910	720,000	224	2,332,399
Allan Jennings						67.5	664,417	576,000	115	788,691

These SGAs are not eligible for YTD awards because their YTD Percent of Standard does not represent six months of full quota. To be considered, an SGA must have six months of full quota.

### STATE GENERAL AGENTS



Steve Friedlander

Category IV		DECEMBER PRODUCTION				YEAR TO DATE PRODUCTION			CTION	
SGA	1st Yr Agent	Standard	% Of Stdrd	Net ALP	NG	Rtn	1st Yr Agent	Standard	% Of Stdrd	Net ALP
Steve Friedlander	\$150,943	\$48,000	314	\$188,927		68.5	\$1,249,866	\$576,000	217	\$1,610,491
Geneser-Bitman	128,149	48,000	267	176,129		65.1	2,316,642	480,000	483	2,825,412
Bill Jennings	89,401	48,000	186	110,959		73.2	1,201,902	576,000	209	1,506,537
Wittenbach-Ostrovsky	70,308	48,000	146	72,643		66.4	805,389	564,000	143	856,933
Nick Nitkowski						67.5	452,664	396,000	114	551,810
Chris Lalond						69.5	783,569	528.000	148	1,107,057
Furer-Whittinghill						69.1	949,915	576,000	165	1,122,989





Rick Altig & Alan Martyn

Category V		DECEMBER PRODUCTION				TO DATE F		The second second		
SGA	1st Yr Agent	Standard	% Of Stdrd	Net ALP	NG	Rtn	1st Yr Agent	Standard	% Of Stdrd	Het ALP
Altig-Martyn	\$109,384	\$36,000	304	\$121,930		69.1	\$850,092	\$432,000	197	\$1,024,095
Ramin Kouladji	55,369	36,000	154	70,008		67.3	533,283	432,000	123	922,277
Robert Hughes*					85		177,757	144,000	123	213,966



Marcellus Adams

Category VI		DECEM	BER PR	ODUCTIO	7		YEAR	TO DATE F	HODU	TION
SGA	1st Yr Ageat	Standard	% DI Stard	Net ALP	NG	Ata	1st Yr Agent	Standard	% IN Stard	Net ALP
Marcellus Adams*	\$41,020	\$36,000	114	\$44,436	92		\$108,281	\$72,000	150	\$113,364

These SGAs are not eligible for YTD awards because their YTD Percent of Standard does not represent six months of full quota. To be considered, an SGA must have six months of full quota.

### PR Manager



Debbie Enstedt Winnipeg, MB

## Category A:



Gabriela Berloni Toronto, ON



Rona Pileggi Spano Woodridge, IL

## Category B:



Malka Arony Phoenix, AZ



Kristin Lafond Omaha, NE

## Category C:



Donald Spohn Columbus, OH



Darrell Dorey
Halifax, NS
Record Bready
TO Group
Oroduction

#### December Production

PR Manager	No. Cards	SGA	
1. Debbie Enstedt	22,979	Rick Altig	
2. Malka Arony	7,106	Cohen-Hartman	
3. Al Wall	2,217	Joshua Chalom	

## All Time PR Card Production Record Month: 18,960 cards Anthony Gentili

Category A	No. Cards	SGA
1. Gabriela Berloni	7,461	Joshua Chalom
2. Rona Pileggi Spano	5,648	Scott Smith
3. Erica Dalager	6,003	Rick Altig
4. Brenda DiSomma	3,232	Eric Giglione
5. Manon Brulotte	3,120	Rick Altig

Category B	No. Cards	SGA
1. Malka Arony	3,540	Cohen-Hartman
2. Kristin Lafond	2,858	Chris Latond
3. Catherine Briggle	2,219	Cohen-Hartman
4. Randy Stockley	1,642	Ramin Kouladji
5. Cheryl Cook	1,462	Dennis Ishler

## All Time PR Group Production Record Month: 125 groups Darrell Dorey

Calegory C	No. Groups	SGA
1. Donald Spohn	15	Marc Morton
2. Darrell Dorey	14	Ramin Kouladi
3. Kenneth Altizer	13	Marc Morton
3. Richard Case	13	James Surace
4. John Wilkinson	10	Scott Smith
4. Vivian Dwyer	10	Ali Shahrak
4. Becky Cutler	10	Bill Jennings
4. Bernard Wendekier	10	Rick Aitig

#### **TTI Production**

PR	Manager	No. Cards	SGA
*1.	Debbie Enstedt	213,685	Rick Altig
*2.	Malka Arony	53,528	Cohen-Hartman
3.	Al Wall	37,763	Joshua Chalom

## All Time PR Card Production Record YTD: 61,879 cards Denise Bowyer

Category A		No. Cards	SGA	
*1,	Rona Pileggi Spano	36,834	Scott Smith	
*2.	Brenda DiSomma	33,931	Eric Giglione	
*3.	Robin Denham	32,900	Larry Geneser	
4,	Al Wall	29,256	Joshua Chalom	
5.	Bernard Wendekler	25,321	Rick Altig	

Category B	No. Cards	SGA
*1. Malka Arony	22,919	Cohen-Hartman
*2. Laurle Onasch	21,575	Manone & Altig
*3. Erin McKee	14,407	Shashi Parekh
4. Catherine Briggle	14,042	Cohen-Hartman
5. Sandra Johnson	13,152	Gary Bleier

## All Time PR Group Production Record YTD: 514 groups Darrell Dorey

Category C	Na. Groups	SGA	
*1. Darrell Dorey	514	Ramin Kouladji	
*2. Roy Jessome	228	Ramin Kouladji	
*3. Richard Case	154	James Surace	
4. Kenneth Altizer	142	Marc Morton	
5. Vivian Dwyer	131	Ali Shahrak	

Category A = SGA categories one and two. Category 8 = SGA categories three, tour, five and six. Category C = Top number of contracts signed from all SGA categories. Public Relations Manager selection guidelines for recognition in the Spotlight are as follows: Most have two P.R. Representatives coded and meet all production requirements.

## **December Qualifiers**

Vannatk Milland T	84 405 50
Kenneth Altizer	\$1,162.50
Darrell Dorey	\$1,162.50
Richard Case	\$1,162.50
Rona Pileggi Spano	\$1,162.50
Brenda DiSomma	\$1,162.50
Malka Arony	\$1,012.50
Manon Brulotte	\$825.00
Gabriela Berloni	\$787.50
Robin Denham	\$775.00
Vivian Dwyer	\$775.00
Erica Dalager	\$750.00
Al Wall	\$575.00
Becky Cutler	\$575.00
Irene Rurycz	\$550.00
Robert Dailey	\$550.00
Catherine Briggle	\$500.00
Laurie Onasch	\$465.00
Jenny Williams	\$420.00
Randy Stockley	\$400,00
Jacqueline deVooght	\$360,00
Terrie Hobson	\$315,00
Joseph Westfall	\$287.50
Susan Kelleher	\$287,50
Brenda Swecker	\$275.00
Jennifer Opra	\$275.00
Leanor Lopez	\$275.00
William Verbeten	\$262,50
Kristin Latond	\$262,50
Erin McKee	\$250.00
Anat Cohen	\$250.00
Susan Fuldauer	\$210.00
Susan Richards	\$210.00

## **Fourth Quarter Qualifiers**

5	Rona Pileggi Spano	\$2,000.00
	Robin Denham	\$2,000.00
	Jacqueline deVooght	\$2,000.00
	Al Wall	\$2,000.00
	Brenda DiSomma	\$2,000.00
	Manon Brulotte	\$2,000.00
	Gabriela Berloni	\$2,000.00
	Malka Arony	\$1,000.00
	Erica Dalager	\$1,000.00
	Bernard Wendekier	\$500.00
	Robert Dailey	\$500.00
	Irene Rurycz	\$500.00
	William Gibson	\$500.00
	Darrell Dorey	\$500,00

\$18,500.00



\$18,292.50

## May the Force be With You

I want to take a moment to reflect on 2002 and at the same time look ahead to 2003.

In 2002, American Income set records for production every month and ended the year with over \$86 Million in Net ALP. Along the way we kept increasing our field force ever-so-slowly with moderate increases of 20-plus each month. This took our count to 1,975 by the year's end which is a 14 percent increase over the year before. One of the largest areas of increase was at the Master General Agent level where we ended the year with a 33 percent increase.

Going into 2003, we have a solid foundation of MGAs

to train and develop General Agents and Supervising Agents.

The only way for an MGA to be successful is to have a core of GAs and SAs underneath him or her whom he or she is training to reach the MGA level.

The GA and SA level with American Income are the two levels in the management system that can create the most growth and development within an Agency.

It is really a trickle-down effect. MGAs develop GAs and SAs, who are in turn developing new Producers. The result is an Agency that continues to feed itself with new talent.

Any successful MGA will tell you they are always trying to replace themselves so they can move up to the next level. If you are a Supervising Agent and want to become a General Agent, reproduce yourself by training new people to take your place so you can move up. No matter what level you are at, the way to get the bigger contract and higher management level is by reproducing yourself over and over again.

On that subject, the other night I was watching the new

Star Wars movie, Attack of the Clanes. I know many of you are saying, "This guy spends too much time around Roger." But at the risk of offering up yet another movie analogy, I want to point out the correlation of Attack of the Clanes and AlL's current recruiting atmosphere.

The main theme of the movie was the Jedi Force's dilemma of figuring out a way to defend itself against the Rebel Army given the fact the odds were something like ten to one. Knowing that it takes time for a soldier to become a Jedi Knight, this elite force began to realize their strength would come from the levels below them. By realizing this strength, the Jedi Force began to see it was possible to win the battle. Plus it didn't hurt that they

had a gazillion or so clones trained to defend the Empire. So let's just imagine for a moment that the SGA is the Jedi Knight and the MGA is the Jedi in training. Continuing with this metaphor a General Agent could then be a top ranking Empire soldier and the SA is the delta force of all soldiers. The point is, each is in line with the other, they are all walking the same path with the person before as a guide. I guess to finalize

the scenario Roger could then feasibly be AlL's Yoda.

Again the point is, no matter what level you are at, the way to get the bigger contract and higher management level is by reproducing yourself over and over. Ever heard the old saying, "you are only as good as those who will come after you?"

Let's make 2003 AIL's best recruiting year ever. Make it your goal to create as many of "you" as possible and you will reach heights within American Income you never dreamed possible. This is our year! We are offering the best opportunity out there and it is up to you to lead the way down that path to success. May the force be with you!



FROM THE DESK OF:

Bo Gentile

Assistant Vice President National Recruiting

"Make it your goal to create as many of 'you' as possible and you will reach heights you never dreamed possible." ATLANTIS

PARADISE ISLAND, BAHAMAS



you thought only existed in your imagination.



Share lunch with 40,000 multi-colored sea creatures.
Indulge yourself in our Casino, water rides and exclusive shops.
Come discover what you thought only existed in your imagination.

Another Great AIL Destination

JUNE 3-6, 2004